



Environmental Product Declaration

Katherm QE 1700 mm

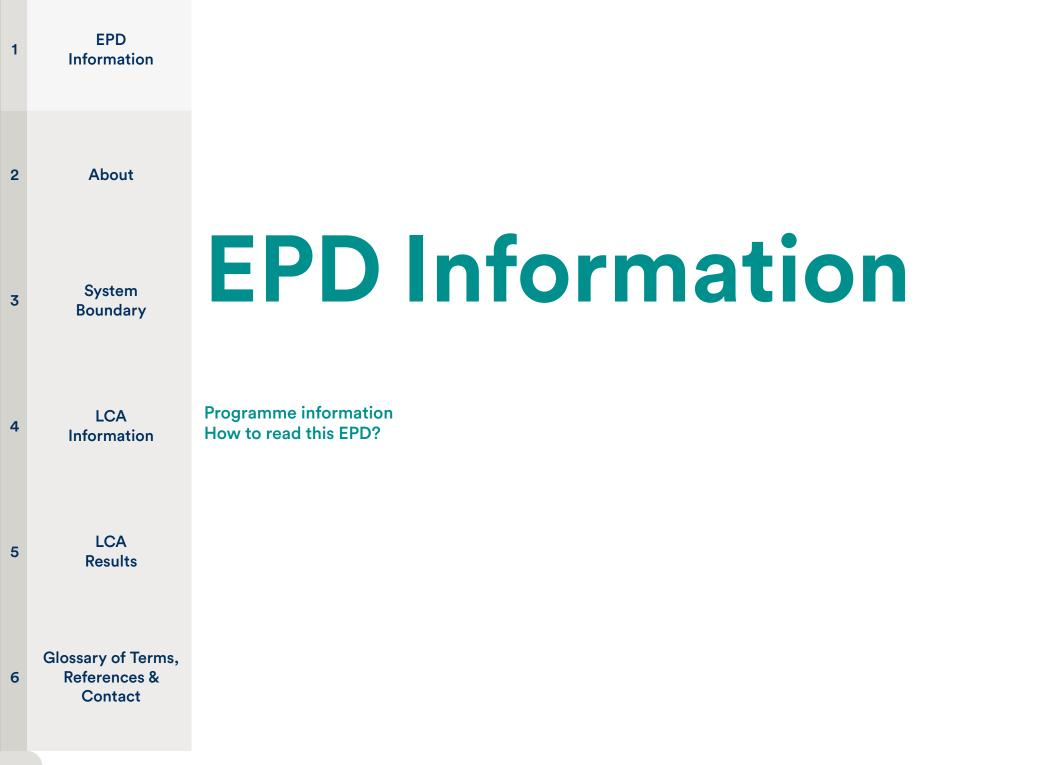
Manufactured by Kampmann GmbH & Co. KG in accordance with ISO 14025 and EN 15804:2012+A2:2019/AC:2021



Programme:	The International EPD [®] System
Programme Operator:	EPD International AB
S-P Code:	S-P-12157
Publication Date:	2024-02-13
Validity Date:	2029-02-12
Geographical Scope:	Global

An EPD should provide current information and may be updated if conditions change. The stated validity is therefore subject to the continued registration and publication at www.environdec.com.





Programme Information

ISO standard ISO 21930 and CEN standard EN 15804 serves as the core Product Category Rules (PCR)

Product Category Rules (PCR):

PCR 2019:14 Construction products, version 1.3.1, Construction EN 15804:2012+A2:2019/AC:2021 Sustainability of Construction Works

UN CPC Code: 44817

"Electric instantaneous or storage water heaters and immersion heaters; electric space heating apparatus and soil heating apparatus; ovens; cookers, cooking plates, boiling rings, grillers and roasters"

PCR review was conducted by: The Technical Committee of the International EPD® System. Review chair: Claudia A. Peña, University of Concepción, Chile

EPDs within the same product category but registered in different EPD programmes may not be comparable. For two EPDs to be comparable, they must be based on the same PCR (including the same version number) or be based on fully-aligned PCRs or versions of PCRs; cover products with identical functions, technical performances and use (e.g. identical declared/functional units); have equivalent system boundaries and descriptions of data; apply equivalent data quality requirements, methods of data collection, and allocation methods; apply identical cut-off rules and impact assessment methods (including the same version of characterisation factors); have equivalent content declarations; and be valid at the time of comparison.

Third-party verification

Independent third-party verification of the declaration and data, according to ISO 14025:2006, via:

EPD verification by individual verifier

Third party verifier: Prof. Ing. Vladimír Koçí, Ph.D., LCA Studio, Šárecká 5,16000 Prague 6 - Czech Republic

Approved by: The International EPD® System

Procedure for follow-up of data during EPD validity involves third party verifier:

Yes x No

Kampmann GmbH & Co. KG has the sole ownership, liability, and responsibility for this EPD.

The International EPD® System

EPD International AB Box 210 60 SE-100 31 Stockholm, Sweden www.environdec.com

How to read this EPD?

An Environmental Product Declaration (EPD) is an ISO Type III Environmental Declaration based on ISO 14025 standard. An EPD transparently reports the environmental performance of products or services from a lifecycle perspective. The preparation of an EPD includes different stages, from acquiring raw materials to the end of life of the final product/service. EPDs are based on international standards and consider the entire value chain. Additionally, EPD is a third-party verified document. This EPD includes several sections described below.

1. General and Program Information

The first part of an EPD has information about the name of the manufacturer and product/service and other general information such as the validity and expiration dates of the document, the name of the program operator, geographical scope, etc. The second page states the standards followed and gives information about the program operator, third-party verifier, etc. The followed Product Category Rule (PCR) is indicated on the second page.

2. Company and Product/Service Information

Information about the company and the investigated product is given in this section. It summarizes the characteristics of the product provided by the manufacturer. It also includes information about the product such as product composition and packaging.

3. LCA Information

LCA information is one of the most important parts of the EPD as it describes the functional/declared unit, time representativeness of the study, database(s) and LCA software, along with system boundaries. The table presented in this part has columns for each stage in the life cycle. The considered stages are marked 'X' whereas the ones that are not considered are labeled as 'NR'. Not all EPDs consider the full life cycle assessment for a product's entire life stages. The 'System Boundary' page is also the place where one can find detailed information about the stages and the assumptions made.

4. LCA Results

The results of the Life Cycle Assessment analysis are presented in table format. The first column in each table indicates the name of the impact category and their measurement units are presented in the second column. These tables show an amount at each life cycle stage to see the impact of different indicators on different stages. Each impact can be understood as what is released through the production of the declared unit of the material—in this case, 1 unit of Katherm QE 1700 mm. The benefits of reuse/recycling of the declared product is reflected in this section.

The first impact in the table is global warming potential (GWP), which shows how much CO₂ is released at each stage. Other impacts include eutrophication potential, acidification potential, ozone layer depletion, land use related impacts, etc. The second table provides results for resource use and the third table is about the waste produced during the production. The fourth and final table shows the results for the GWP-GHG indicator, which is almost equivalent to the GWP-Total indicator mentioned previously. The only difference is that this indicator excludes the biogenic carbon content by following a certain methodology.

EPD Information

About

System

Boundary

LCA

Information

LCA

Results



About the Kampmann Group About Katherm QE 1700 mm

1

2

3

4

5

Glossary of Terms, References & Contact International sites Headquarters Kampmann GmbH & Co. KG Lingen (Ems) Germany 5 \bigcirc \sim 30 > Canada/USA \rightarrow Italy > Austria > Switzerland > France > Great Britain > Netherlands > Poland

6

About the Kampmann Group

The whole is more than the sum of its parts. The Kampmann Group shows why. Kampmann GmbH & Co. KG develops, produces and sells high-quality, customised systems for heating, cooling and ventilating buildings. Kampmann has set itself the goal of creating a feel-good climate in cooperation with its customers and partners. For this reason, the company's employees work for a good climate, for innovations, for sustainability and for cooperation with customers and partners in a spirit of partnership. In terms of sustainability, the goal for our products is to operate as efficient as possible, have a long service life, be versatile and be made of recyclable materials. The company is certified according to DIN EN 9001 and DIN EN ISO 50001.

The company's main site is located in Lingen (DE). In addition, the company has a production site in Łęczyca (PL). The product groups include trench units, fan coils, unit heaters, door air curtains, decentralised ventilation units and air diffusers. The areas of application are, for example, office buildings, commercial and industrial buildings, hotels, retail chains, sales buildings and multi functional halls.



About Katherm QE 1700 mm

Trench heating with electric heating element

Katherm QE are the ideal solution when the use of an LPHW convector is impossible or not intended. They stand out on account of their energy-saving and ultra-quiet EC tangential fans combined with high performance electric heating element that provides high heat outputs. Katherm QE are ideal for installation in front of floor-to-ceiling glazing. Equipped with state-of-the-art EC technology, the space is quickly heated up with a low, non-disruptive noise level.

Air is drawn in by the fan and routed through the parallel heating element with air baffles. The heated air flows out from the floor trench and rises up and/or provides cold air screening of the window and draught-free warm air circulation in the room, thanks to the recirculation of the air. A separating plate effectively prevents mixing between the air intake and air outlet. The EC tangential fan is controlled by a stepless speed control via an external 0-10 V signal.

The Katherm QE is available in three different lengths for heating the room as required. The unit components are mounted in a floor trench, which is covered by a roll-up grille. This decorative cover of the trench unit is available in aluminium, brass and stainless steel. The Katherm QE trench unit is used to heat rooms with large window areas. Exemplary areas of application for the unit are hotels, offices, sales and exhibition rooms.



Katherm

Detail Gebaudeecke Anbau

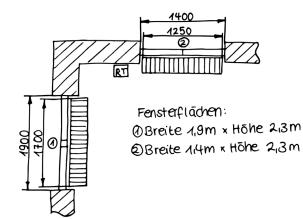
The safety functions and heat outputs are measured in accordance with DIN EN 60335 "Safety of household and similar electrical appliances".

Part 1 (VDE 0700-1): General requirements

Part 2-30 (VDE 0700-30): Particular requirements for room heaters

Part 2-40 (VDE 0700-40): Particular requirements for electric heat pumps, air conditioners and dehumidifiers

Katherm QE are very often used in acoustically sensitive areas. Accordingly, Katherm QE have been optimised in terms of noise levels. The sound power level is measured according to DIN EN ISO 3744 in a semi-low reflective acoustic measuring chamber.



Erforderliche Heizleistung: ca. 2350W Raumtemperatur: ca. 20°C Vorgabe Schalldruckpegel: <28dB(A) max. Einbau tiefe im Estrichbeden: 120mm Kein Warmwasser - Heizungsanschluss vorhanden <u>Gewählt:</u> Katherm QE, Regelung durch Raumtemperatur reglar

- 1 x Lange 1700 mm, steversignal 6V 1500 W, 26 dB(A)
- 1 x Lange 1250mm, Stellersignal 61: 1000 W, 240B(A) 2500W OK.
- 1 x Raumtemperatur regler, Regelung beider Katherm OE

Kampmann GmbH & Co. KG produces Katherm QE in three different lengths and various grille types. This EPD is specific for Katherm QE 207/112/1700 with the aluminium grille*. LCA results can be upscaled for different grille options and can be provided by Kampmann GmbH & Co. KG upon request. The product can operate in different voltages. The heat output at maximum fan speed (10 V) is 2400 W.

Product Composition

Required materials for the product and its packaging are shown in the table below with the weight percentages.

Material	Weight percentage (%)					
Steel	69.3					
Aluminium	20.9					
Aluminium-zinc	3.3					
Stainless steel	2.8					
Printed circuit board (PCB)	0.85					
Acrylonitrile Butadiene Styrene (ABS)	0.68					
Brass	0.57					
Polypropylene (PP)	0.38					
Polyamide (PA)	0.29					
Copper	0.21					
Polyvinyl chloride (PVC)	0.07					
Polystyrene (PS)	0.05					
Others (brass, tin, EPDM, other plastics)	<1.0					
Packaging Material	- ·					
Sawnwood	100					

Grille Options



- Aluminium natural anodised
- Aluminium • painted DB 703
- Aluminium Aluminium brass anodised bronze anodised Stainless steel
 - Stainless steel polished
- Aluminium black anodised

•

Brass natural



Aluminium light bronze

*EPDs for the other configurations are available separately.

natural

•



System Boundary

System Boundary



A1 - Raw Material

This stage includes raw materials extraction and pre-treatment processes before production. Main materials used in the product are steel, aluminium, copper and various types of plastics. Environmental impacts of these materials are considered in this stage.

A2 - Raw Material Transport

This stage is relevant for the delivery of raw materials to the production plant and within the plant. Highway transport is the dominant mean of transport at this stage. Transport routes and distances are supplier-specific and provided by the manufacturer.

A3 - Manufacturing

The following production steps are included: production of the required sheet metal parts in the sheet metal prefabrication, final assembly of the sheet metal parts and the other components of the product, testing of products according to the quality management system DIN EN ISO 9001 and packing of the products for the final shipment.

A4 - Transport to Site

This stage is relevant for the delivery of final product to the intended markets and customers. Highway, seaway and airway transportation are involved in this stage. The transport routes and distances are supplier-specific and provided by the manufacturer.

A5 - Installation

The trench heaters are installed by putting them on the concrete floor and screwing them to the floor. For the installation, there are needed two steel screws and two plastic dowels per whole product. The screws are fixed by a screwdriver. There is no energy used. Environmental impacts of these materials are considered.

B2 - Maintenance

The recommended maintance cycle for the product is cleaning it two times per year. During the cleaning, the products are vacuum cleaned (approximately 10 minutes per product), per year, this results in 20 minutes of cleaning with a vacuum cleaner. In addition, common cleaning agent of approximately 10 ml (0,01 l) is used per product per year. Thus, the impact of vacuuming and cleaning agent use are considered and their impacts are represented by the functional unit.

System Boundary



B3 - Repair

The only repair of the product, which can be necessary during the life cycle, is the repairing of minor optical damages with a bit of paint. The material use for the repairing is approximately 30 ml of paint in 5 years, which results in 6 ml (0,006 l) per year.

B4 - Replacement of Parts

According to the manufacturer, the fan has to be replaced every 10 years and the PCB every 15 years. Thus, these impacts based on the material level are analysed and represented by the functional unit.

B6 - Energy Use

Considering the optimum working conditions of the product for heating demands and product's service life (20 years), product's energy use is determined. UK market grid mix is considered. Thus, energy use-related impacts are represented by the functional unit.

C1 - De-construction

This stage includes the impacts during the dismantling of Katherm QE 1700 mm from the building. It is assumed that no energy and additional material are needed for the dismantling of the product.

C2 - Waste Transport

This stage includes the transportation of discarded products to the waste processing/disposal area. 50 km distance by trucks is assumed.

C3 - Waste Processing

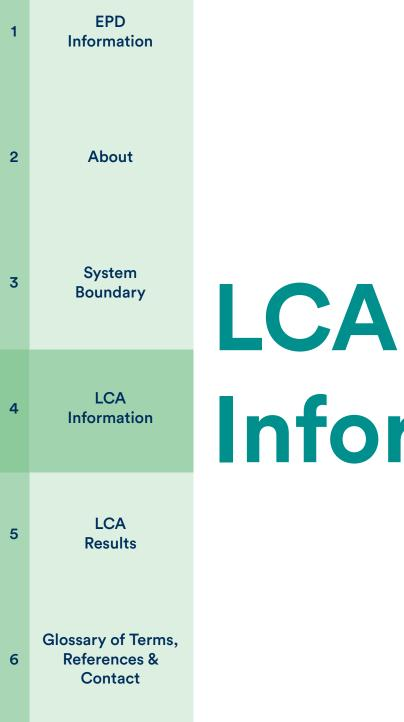
The product mainly consists of two parts: plastics and metals. Plastics are assumed to be 100% incinerated with heat recovery. Metal parts such as steel, aluminium, copper and brass are assumed to be recycled with 76%.

C4 - Disposal

The remaining metal parts (24% of the metals) are landfilled. Its impacts are included in this stage.

D - Future reuse, recycling and energy recovery potentials

Metals that are recycled are assumed to substitute the use of virgin metals. In addition, the benefits of heat recovery from the incineration of plastics are included.



Information

LCA Information

Functional Unit 1 unit of Katherm QE 1700 mm at maximum fan speed (10 V).

Conversion factor:

Product weight per stated functional unit is 22.3 kg. Thus, a mass (kg) conversion factor of 0.045 should be used.

System Boundary Cradle to grave and module D(A + B + C + D).

Cut-Off Rules

1% cut-off is applied. Data for elementary flows to and from the product system contributing to a minimum of 99% of the declared environmental impacts have been included.

REACH Regulation

No substances included in the Candidate List of Substances of Very High Concern for authorization under the REACH regulations are present in this product either above the threshold for registration with the European Chemicals Agency or above 0.1% (wt/wt).

Background Data

For all LCA modelling and calculation, Ecoinvent database (v3.9.1) and SimaPro (v9.5) LCA software were used.

LCA Modelling, Calculation and Data Quality

The results of the LCA with the indicators as per EPD requirements are given in the LCA result tables. All energy calculations were obtained using Cumulative Energy Demand (LHV) methodology, while freshwater use is calculated with selected inventory flows in SimaPro according to the PCR. There are no co-product allocations within the LCA study underlying this EPD. The regional energy datasets were used for all energy calculations. For use phase energy calculations, environmental impacts are calculated for one year of operation and UK market grid mix is used.

Period Under Review

The data used for LCA study concerns the year 2022.

Source of Electricity

The modeled electricity data for the manufacturing of Katherm QE 1700 mm is taken from Ecoinvent 3.9.1 database which has carbon density of 0.947 kg CO₂ eq. / kWh for medium voltage electricity production.

Allocations

Energy consumption and raw material transportation were weighted according to 2022 production figures. In addition, hazardous and non-hazardous waste amounts were also allocated from the total waste generation in 2022.

LCA Information

	Product Stage			Pro	ruction cess age		Use Stage								End of Life Stage				
	Raw Material Supply	Transport	Manufacturing	Transport	Construction Installation	Use	Maintenance	Repair	Replacement	Refurbishment	Operational Energy Use	Operational Water Use	Deconstruction / Demolition	Transport	Waste Processing	Disposal	Future reuse, recycling or energy recovery potentials		
Module	A1	A2	A3	A4	A5	B1	B2	B3	B4	B5	B6	B7	C1	C2	Сз	C4	D		
Modules Declared	х	х	х	х	x	ND	x	x	x	ND	x	ND	х	х	х	х	х		
Geography	GLO	GLO	PL	GLO	GLO	-	GLO	GLO	GLO	-	UK	-	GLO	GLO	GLO	GLO	GLO		
Specific Data Used	>90%					-	-	-	-	-	-	-	-	-	-	-	-		
Variation - Products			0%			-	-	-	-	-	-	-	-	-	-	-	-		
Variation - Sites			0%			-	-	-	-	-	-	-	-	-	-	-	-		

(X = Module included, ND = Not declared)

1	EPD Information	
2	About	
3	System Boundary	
4	LCA Information	LCA Results
5	LCA Results	
6	Glossary of Terms, References & Contact	

Core environmental impact indicators (Mandatory)	Unit	A1-A3	A4	A5	B2	B3	B4	B6	C1	C2	C3	C4	D
GWP - Fossil	kg CO ₂ eq.	8.10E+01	5.95E+00	2.85E-01	1.37E-01	3.08E-02	6.22E-01	8.49E+02	0.00E+00	1.12E-01	1.09E+00	6.10E-02	-5.06E+01
GWP - Biogenic	kg CO ₂ eq.	-1.06E+00	1.32E-03	1.29E+00	6.91E-04	6.37E-05	2.06E-03	5.10E-01	0.00E+00	3.74E-05	4.31E-05	1.72E-04	-1.46E-01
GWP - Luluc	kg CO ₂ eq.	9.21E-01	1.72E-03	1.96E-04	2.62E-03	8.28E-03	6.66E-03	1.01E+00	0.00E+00	5.45E-05	2.78E-05	4.44E-05	-6.91E-01
GWP - Total	kg CO ₂ eq.	8.09E+01	5.95E+00	1.58E+00	1.40E-01	3.91E-02	6.31E-01	8.51E+02	0.00E+00	1.12E-01	1.09E+00	6.12E-02	-5.14E+01
ODP	kg CFC-11 eq.	1.93E-06	1.14E-07	2.86E-09	4.59E-09	1.06E-09	1.64E-08	4.34E-05	0.00E+00	2.54E-09	7.67E-09	1.44E-09	-1.40E-06
AP	mol H+ eq.	5.10E-01	2.20E-02	1.20E-03	7.59E-04	2.37E-04	3.60E-03	2.17E+00	0.00E+00	2.77E-04	2.36E-04	4.34E-04	-3.26E-01
EP - Freshwater	kg P eq.	4.83E-02	2.67E-04	8.96E-05	1.08E-04	1.06E-05	3.08E-04	8.40E-02	0.00E+00	8.25E-06	9.00E-06	1.60E-05	-3.00E-02
EP - Marine	kg N eq.	1.15E-01	7.92E-03	2.71E-04	1.61E-04	5.41E-05	4.42E-03	6.00E-01	0.00E+00	7.54E-05	9.37E-05	1.62E-04	-4.75E-02
EP - Terrestrial	mol N eq.	7.84E-01	8.42E-02	2.50E-03	1.31E-03	3.54E-04	6.24E-03	6.84E+00	0.00E+00	7.74E-04	9.46E-04	1.74E-03	-4.75E-01
POCP	kg NMVOC	3.38E-01	3.16E-02	1.05E-03	4.04E-04	1.40E-04	2.36E-03	1.99E+00	0.00E+00	4.52E-04	2.54E-04	5.88E-04	-2.24E-01
*ADPE	kg Sb eq.	1.57E-03	9.03E-06	1.12E-06	5.62E-07	3.26E-07	5.01E-06	2.03E-03	0.00E+00	3.13E-07	1.39E-07	1.24E-07	-9.38E-04
*ADPF	MJ	1.06E+03	8.45E+01	5.99E+00	2.95E+00	4.08E-01	8.04E+00	2.21E+04	0.00E+00	1.70E+00	2.73E-01	1.32E+00	-6.74E+02
*WDP	m ³ depriv.	1.17E+01	2.82E-01	1.43E-01	5.94E-02	1.22E-02	-1.82E-01	3.57E+01	0.00E+00	8.10E-03	1.87E-02	5.60E-02	-4.24E+00
Additional environmental im indicators (Mandatory)	npact												
**GWP-GHG	kg CO ₂ eq.	8.22E+01	5.96E+00	2.86E-01	1.41E-01	3.92E-02	6.30E-01	8.51E+02	0.00E+00	1.12E-01	1.09E+00	6.14E-02	-5.14E+01
Additional environmental im indicators (Optional)	pact												
РМ	disease inc.	6.13E-06	3.23E-07	2.19E-08	4.21E-09	2.51E-09	5.38E-08	1.37E-05	0.00E+00	1.11E-08	1.71E-09	9.36E-09	-3.73E-06
***IR	kBq U-235 eq.	1.28E+01	7.12E-02	1.41E-02	7.06E-02	1.15E-03	1.60E-01	7.60E+02	0.00E+00	2.14E-03	1.96E-03	1.74E-03	-8.16E+00
ETP-FW	CTUe	5.82E+02	4.09E+01	2.20E+00	8.58E-01	8.65E-01	1.97E+01	1.42E+03	0.00E+00	8.16E-01	3.83E+00	5.79E-01	-2.59E+02
*HTP - C	CTUh	3.62E-07	1.65E-09	2.76E-09	5.97E-11	2.11E-11	5.31E-09	2.26E-07	0.00E+00	4.97E-11	1.02E-10	3.41E-11	-2.13E-07
*HTP - NC	CTUh	2.73E-06	6.39E-08	1.29E-08	1.49E-09	5.21E-10	3.02E-08	5.10E-06	0.00E+00	1.21E-09	1.15E-09	3.82E-10	-1.79E-06
*SQP	Pt	4.13E+02	4.84E+01	6.22E-01	8.02E-01	5.01E-01	4.94E+00	9.55E+03	0.00E+00	1.72E+00	8.70E-02	3.02E+00	-9.16E+01
Acronyms	GWP-total: Climate change, GWP-fossil: Climate change- fossil, GWP-biogenic: Climate change - biogenic, GWP-luluc: Climate change - land use and transformation, OD Ozone layer depletion, AP: Acidification terrestrial and freshwater, EP-freshwater: Eutrophication freshwater, EP-marine: Eutrophication marine, EP-terrestrial: Eutrophication												utrophication
Legend	A1: Raw Mater Demolition, C2:	ial Supply, A2 Waste Trans	2: Transport, port, C3: Was	A3: Manufac te Processing	cturing, A4: T g, C4: Disposa	ransport, A5: al, D: Future ı	Installation, euse, recycli	B2: Maintena ng or energy i	nce, B3: Rep ecovery pote	air, B4: Rep ntials,	lacement, B6	: Operational	Energy C1:
Information on biogenic of	carbon conte	nt accordi	ng to EN 1	5804+A2									
Biogenic carbon content in	product		kg C			0							
Biogenic carbon content in	packaging		kg C		3.52	2E-01							

Indicators describing resource use (Mandatory)	Unit	A1-A3	A4	A5	B2	B 3	B4	B6	C1	C2	C3	C4	D
PERE	MJ	3.14E+02	8.10E-01	1.97E-01	6.41E-01	1.03E-01	2.00E+00	4.96E+03	0.00E+00	2.48E-02	2.54E-02	2.27E-02	-1.87E+02
PERM	MJ	0.00E+00	0.00E+00	0.00E+00	0.00E+00	0.00E+00	0.00E+00	0.00E+00	0.00E+00	0.00E+00	0.00E+00	0.00E+00	0.00E+00
PERT	MJ	3.14E+02	8.10E-01	1.97E-01	6.41E-01	1.03E-01	2.00E+00	4.96E+03	0.00E+00	2.48E-02	2.54E-02	2.27E-02	-1.87E+02
PENRE	MJ	1.06E+03	8.45E+01	5.99E+00	2.95E+00	4.14E-01	8.04E+00	2.21E+04	0.00E+00	1.70E+00	2.73E-01	1.32E+00	-6.74E+02
PENRM	MJ	0.00E+00	0.00E+00	0.00E+00	0.00E+00	0.00E+00	0.00E+00	0.00E+00	0.00E+00	0.00E+00	0.00E+00	0.00E+00	0.00E+00
PENRT	MJ	1.06E+03	8.45E+01	5.99E+00	2.95E+00	4.14E-01	8.04E+00	2.21E+04	0.00E+00	1.70E+00	2.73E-01	1.32E+00	-6.74E+02
SM	kg	0.00E+00	0.00E+00	0.00E+00	0.00E+00	0.00E+00	0.00E+00	0.00E+00	0.00E+00	0.00E+00	0.00E+00	0.00E+00	0.00E+00
RSF	MJ	0.00E+00	0.00E+00	0.00E+00	0.00E+00	0.00E+00	0.00E+00	0.00E+00	0.00E+00	0.00E+00	0.00E+00	0.00E+00	0.00E+00
NRSF	MJ	0.00E+00	0.00E+00	0.00E+00	0.00E+00	0.00E+00	0.00E+00	0.00E+00	0.00E+00	0.00E+00	0.00E+00	0.00E+00	0.00E+00
FW	m³	5.34E-01	1.20E-02	7.00E-03	2.32E-03	5.07E-04	1.57E-02	5.53E+00	0.00E+00	3.37E-04	1.14E-03	1.45E-03	-2.76E-01
Acronyms	Total use	of renewable hergy resour	le primary energy primary energy ces used as r secondary fu	rgy, PENRE: aw materials	Use of non-r , PENRT: To	enewable pri tal use of nor	mary energy	excluding res	sources úsec	as raw mate	erials, PENRI	M: Use of nor	n-renewable
Environmental information describing waste categories (Mandatory)	Unit												
HWD	kg	0.00E+00	0.00E+00	0.00E+00	0.00E+00	0.00E+00	0.00E+00	0.00E+00	0.00E+00	0.00E+00	0.00E+00	0.00E+00	0.00E+00
NHWD	kg	5.05E+00	0.00E+00	0.00E+00	0.00E+00	0.00E+00	0.00E+00	0.00E+00	0.00E+00	0.00E+00	0.00E+00	0.00E+00	0.00E+00
RWD	kg	0.00E+00	0.00E+00	0.00E+00	0.00E+00	0.00E+00	0.00E+00	0.00E+00	0.00E+00	0.00E+00	0.00E+00	0.00E+00	0.00E+00
Environmental information describing output flow (Mandatory)	Unit												
CRU	kg	0.00E+00	0.00E+00	0.00E+00	0.00E+00	0.00E+00	0.00E+00	0.00E+00	0.00E+00	0.00E+00	0.00E+00	0.00E+00	0.00E+00
MFR	kg	0.00E+00	0.00E+00	0.00E+00	0.00E+00	0.00E+00	0.00E+00	0.00E+00	0.00E+00	0.00E+00	1.65E+01	0.00E+00	0.00E+00
MER	kg	0.00E+00	0.00E+00	0.00E+00	0.00E+00	0.00E+00	0.00E+00	0.00E+00	0.00E+00	0.00E+00	4.21E-01	0.00E+00	0.00E+00
EE (Electric)	MJ	0.00E+00	0.00E+00	0.00E+00	0.00E+00	0.00E+00	0.00E+00	0.00E+00	0.00E+00	0.00E+00	0.00E+00	0.00E+00	0.00E+00
EE (Thermal)	MJ	0.00E+00	0.00E+00	0.00E+00	0.00E+00	0.00E+00	0.00E+00	0.00E+00	0.00E+00	0.00E+00	0.00E+00	0.00E+00	0.00E+00
Acronmys			HWD: Hazardous waste disposed, NHWD: Non-hazardous waste disposed, RWD: Radioactive waste disposed, CRU: Components for reuse, MFR: Material for recycling, MER: Materials for energy recovery, EE (Electrical): Exported energy electrical, EE (Thermal): Exported energy thermal.										
*Disclamer 1				The results of this environmental impact indicator shall be used with care as the uncertainties on these results are high or as there is limited experienced with the indicator.									
**Disclamer 2				GWP-GHG = Global Warming Potential total excl. biogenic carbon following IPCC AR5 methodology The indicator includes all greenhouse gases included in GWP-total but excludes biogenic carbon dioxide uptake and emissions and biogen- ic carbon stored in the product. This indicator is thus equal to the GWP indicator originally defined in EN 15804:2012+A1:2013									
***Disclamer 3				This impact category deals mainly with the eventual impact of low dose ionizing radiation on human health of the nuclear fuel cycle. It does not consider effects due to possible nuclear accidents, occupational exposure nor due to radioactive waste disposal in underground facilities. Potential ionizing radiation from the soil, from radon and from some construction materials is also not measured by this indicator.									

References

ISO 9001:2015/ Quality Management Systems

ISO 50001:2018/ Energy Management Systems

GPI/ General Programme Instructions of the International EPD® System. Version 4.0.

ISO 14020:2000/ Environmental Labels and Declarations — General principles

EN 15804:2012+A2:2019/AC:2021 Sustainability of construction works - Environmental Product Declarations — Core rules for the product category of construction products

ISO 14025/ DIN EN ISO 14025:2009-11: Environmental labels and declarations - Type III environmental declarations — Principles and procedures

ISO 14040/44/ DIN EN ISO 14040:2006-10, Environmental management-Life cycle assessment-Principles and framework (ISO 14040:2006) and Requirements and guidelines (ISO 14044:2006)

PCR for Construction Products and Construction Services/ Prepared by IVL Swedish Environmental Research Institute, Swedish environmental Protection Agency, SP Trä, Swedish Wood Preservation Institute, Swedisol, SCDA, Svenskt Limträ AB, SSAB, The International EPD System, 2019:14 Version 1.3.1

The International EPD® System/ The International EPD® System is a programme for type III environmental declarations, maintaining a system to verify and register EPD®s as well as keeping a library of EPD®s and PCRs in accordance with ISO 14025. www.environdec.com

Ecoinvent / Ecoinvent Centre, www.ecoinvent.org

SimaPro/SimaPro LCA Software, Pré Consultants, the Netherlands, www.pre-sustainability.com

https://www.kampmanngroup.com/

Contact Information

The International EPD® System www.environdec.com

Programme & Programme operator

Kampmann GmbH & Co. KG

Owner of the declaration

Friedrich-Ebert-Str. 128-130 49811 Lingen (Ems)



EPD International AB Box 210 60 SE-100 31 Stockholm, Sweden

www.environdec.com info@environdec.com

Contact person: Imke Klompmaker

Phone: +49 591 7108-279 E-mail: imke.klompmaker@kampmann.de

> info@kampmanngroup.com www.kampmanngroup.com

Metsims Sustainability Consulting

LCA practitioner and EPD Design

Sustainability Consulting

The United Kingdom: 4 Clear Water Place Oxford OX2 7NL, UK 0 800 722 0185

www.metsims.com info@metims.com

3rd party verifier



Prof. Ing. Vladimír Kočí, Ph.D.,

Šárecká 5,16000 Prague 6 - Czech Republic www.lca.cz



Kampmann GmbH & Co. KG Friedrich-Ebert-Str. 128-130 49811 Lingen (Ems) Germany

+49 591 7108-660 info@kampmanngroup.com

kampmanngroup.com

 \rightarrow

